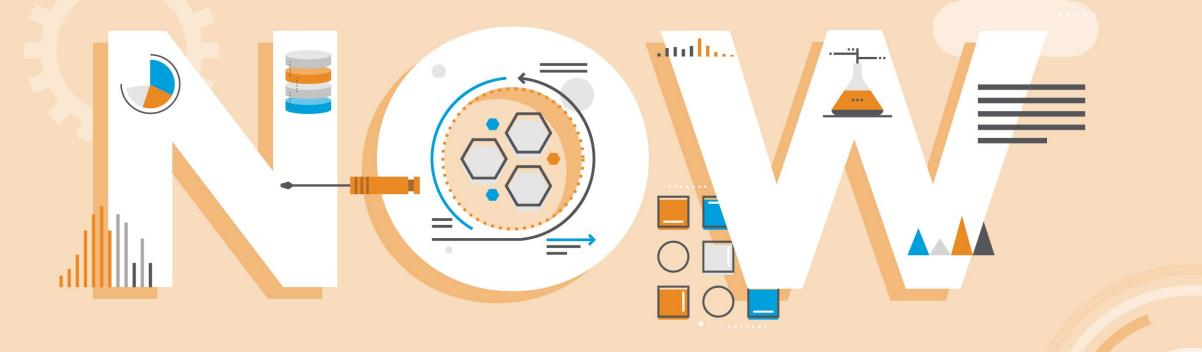

data science



AUGUST 28 | INDIANAPOLIS, IN

REGIONAL ROUNDUP


Adam Larck – OSF HealthCare Foundation







DATA NORMALIZATION





DATA NORMALIZATION/CLEANUP

- Finding States
 - Zip Codes Normalizing zip codes and sorting for ease of use
 - Cities

- Latitude/Longitude
- Out of 75,000 records, only 4 have no states by the end of the cleanup
- Regional Breakdown
 - Sorted the states into 5 regions for initial campaign focus


DATA NORMALIZATION/CLEANUP

- Beware Misleading Data
 - Income data shouldn't be a large qualifier
 - Instead, looked at giving totals to create 3 levels: Major Giving/Mid-Level/Annual Fund
 - Homeowner/Gender Data
 - Giving Interest

AUGUST 28, 2023 | INDIANAPOLIS, IN



CAMPAIGN STRATEGY







- Rural vs. Metropolitan
 - Almost 1/5 of major giving donors come from rural areas, with many having higher average gifts than those from metropolitan areas.
 - Young Donors
 - Younger major donors tend to give larger gifts on average
 - Blended Gifts

data science

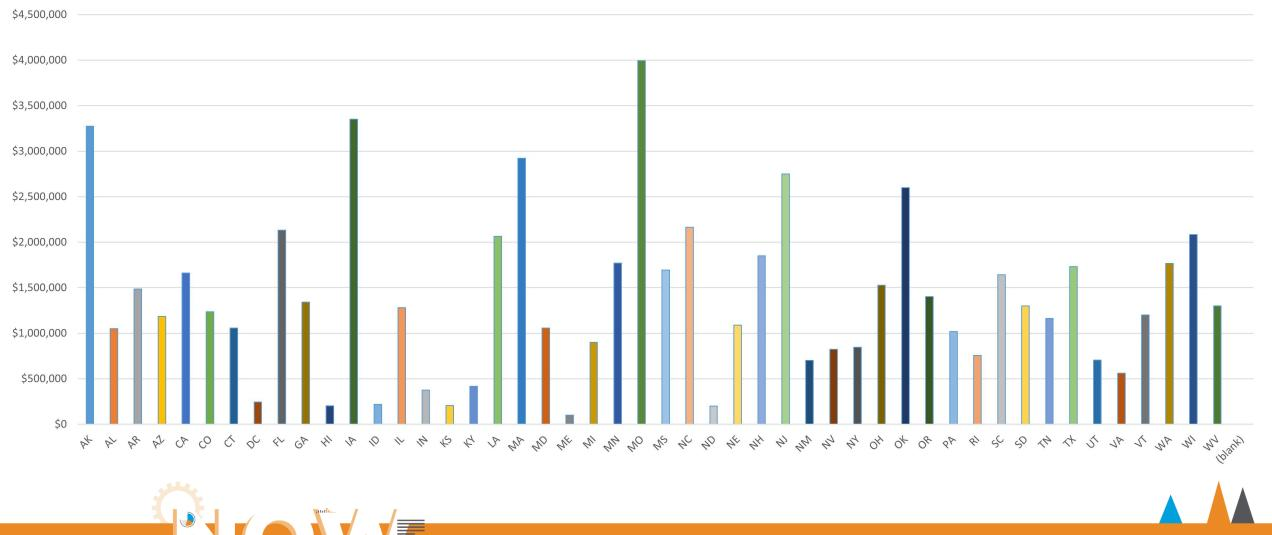
• Blended gifts of pledges today and estate gifts later will be key to the long-term success of this campaign.

CAMPAIGN GOALS

- Naming rights for \$2M gift based on past donations (would be largest gift to date in last 10 years).
- Major Gifts 250 donors at \$100K minimum.
 - Total \$25,000,000 projected
- Planned Gifts 55 donors at \$50K minimum.
 - Total \$2,750,000 projected
- Mid-Level Gifts Southwest 150 donors at \$2.25K minimum.
 - Total \$337,500 projected
- Mid-Level Gifts All other regions 250 donors at \$2.5K minimum each.
 - Total \$625,000 projected per region for a total of \$2,500,000
- Annual Fund Gifts Metropolitan mailing 12,200 donors at \$135 minimum.
 - Total \$1,647,000 projected
- Annual Fund Gifts Rural mailing 800 donors at \$220 minimum.
 - Total \$176,000 projected
- Total \$32,410,500 projected

MAJOR GIVING AVERAGES BY STATE

Major Gift State Averages



data science

AUGUST 28, 2023 | INDIANAPOLIS, IN

MAJOR GIFT OFFICERS

- Declining major gifts
 - Dollar averages have declined by \$100K in the last six years.
- The Midwest, particularly Missouri and Iowa, should be a key starting point
- The Southeast region should also have a focus.
- 377 donors giving major gifts are married
- Initial focus by Major Gift Officers on younger donors.

data science



UGUST 28, 2023 | INDIANAPOLIS, IN

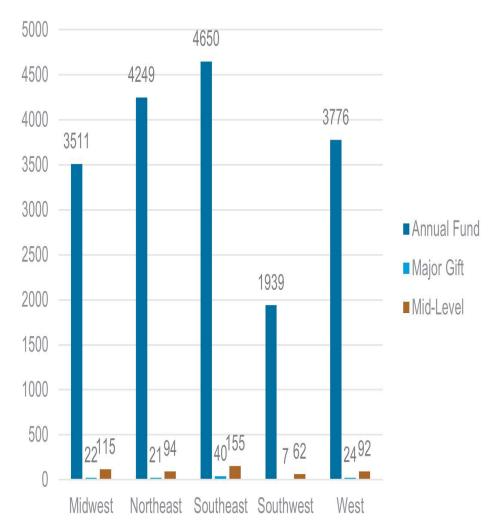
MAJOR GIFT OFFICERS

• Goals

- 250 donors at a minimum of \$100K. This is a slight increase for both donors and average gift amounts in the last year, totaling \$25M.
- Major Gifts
 - Each gift officer should try for at least one \$1.5M gift
 - Naming rights at \$2M

PLANNED GIVING

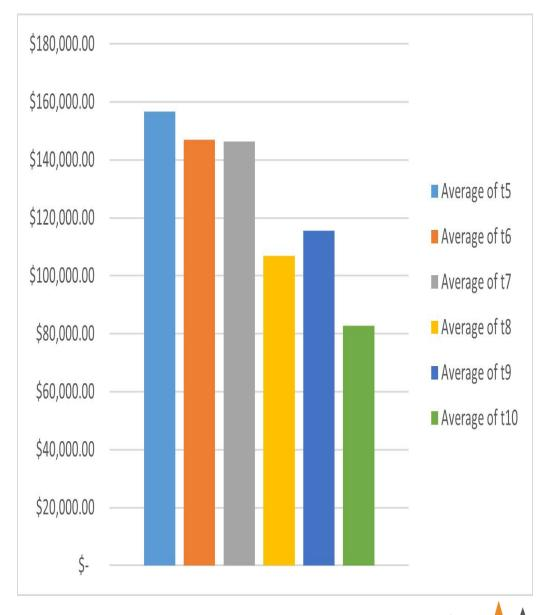
- 18,757 aged 6o+ donors.
 - Only 114 at a major gift level.
- Initial concentration should be in Southeast region, with 40 major gift donors aged 60+ in area.
- Targeted mailing for Southwest



AUGUST 28, 2023 | INDIANAPOLIS, IN

PLANNED GIVING

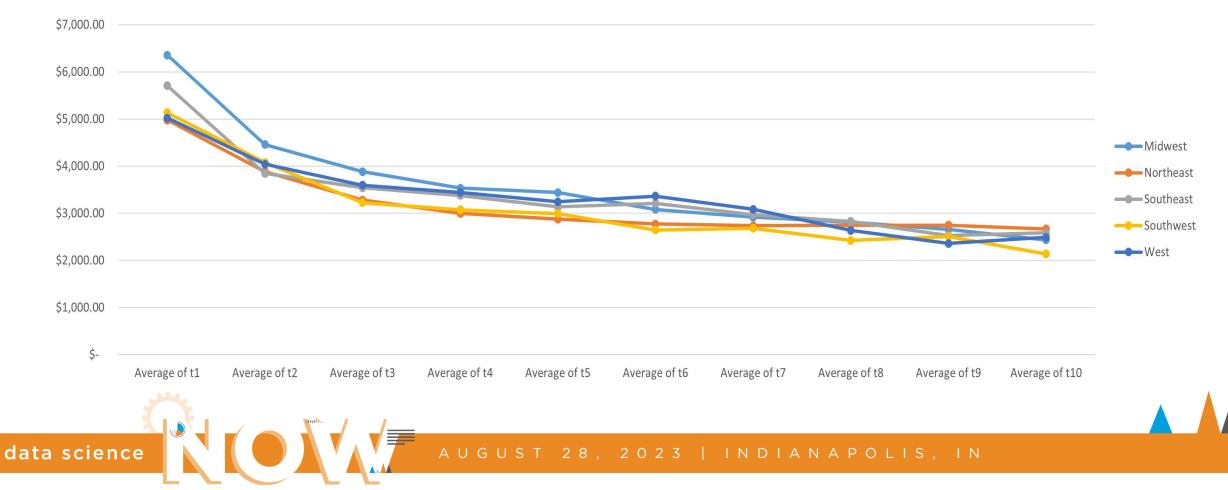
- Average gift size has been on the decline the last six years.
- Goals
 - 55 donors at an estimated minimum of \$50K per the trending path, totaling of \$2.75M.



AUGUST 28, 2023 | INDIANAPOLIS, IN



• Mid-level giving has been on a decline over the last 10 years.

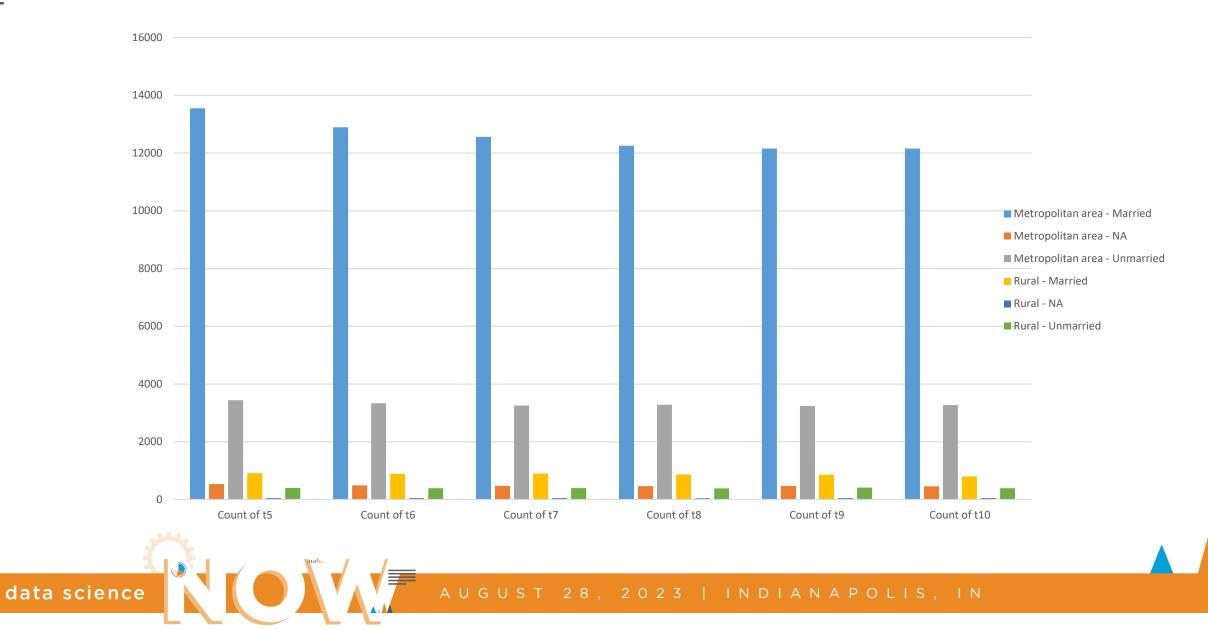




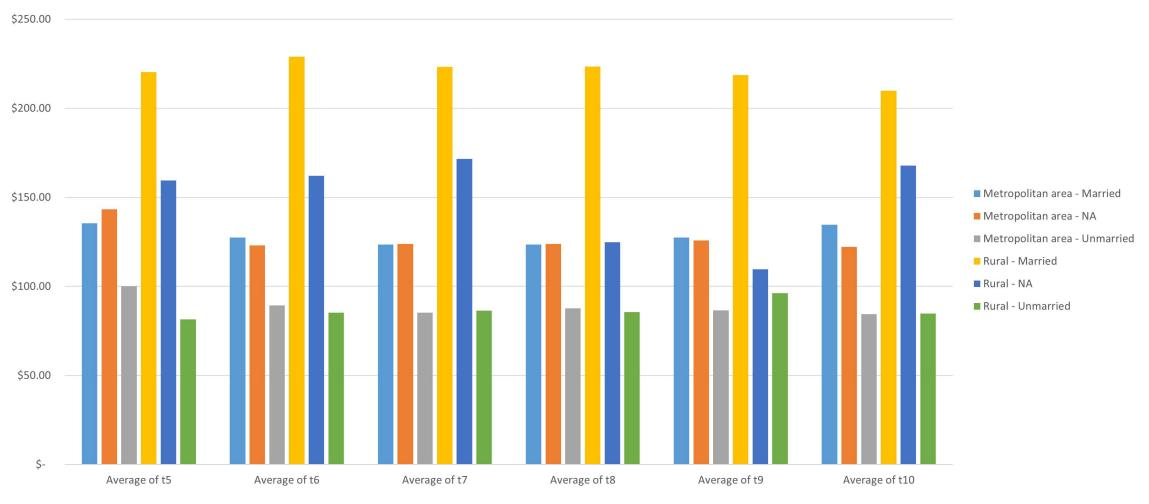
- Two-prong approach
 - Continued focus on Northeast
 - Reengaging lapsed donors in Midwest
- Goals
 - Southwest 150 donors at \$2.25K, totaling \$337,500
 - Other regions 250 donors at \$2.5K, totaling \$625,000



ANNUAL FUND GIVING – DONORS IN AREAS



ANNUAL FUND GIVING – AVERAGE GIFTS IN AREAS



AUGUST 28, 2023 | INDIANAPOLIS, II

data science

ANNUAL FUND GIVING

data science

- Two initial targeted mailings:
 - A metropolitan mailing with a target of 12,200 donors for an average gift of \$135, totaling \$1,647,000.
 - A rural mailing with a target of 800 donors at \$220, totaling \$176,000.

UGUST 28, 2023 | INDIANAPOLIS, IN



THANKYOU!

